P1.86 MODULE SPECIFICATION

Specification model: HLT-P1.86-RGB-SMD

Specification description: PH1.86 Indoor surface mount three-in-one

Module structure: Light drive in one

Lamp Bead Specification: 1515

- The Main Technical Parameters

Technical parameter: (T=25℃)

	Project	Parameters	Remarks
n '	Pixel pitch	1.86mm	
	Pixel structure	1R1G1B	
parameters	Pixel density	$289050/\text{m}^2$	
	Module resolution	172 (W) *86 (H)	
	Module size	320mm*160mm	
	Cabinet size	640*480mm/640*640mm Customized	
	Single point brightness and	Have	
Optical parameters		≥700cd/m²	
parameters	-	3200K—9300K adjustable	
		≥140°	
		≥120°	
		≥2.5m ≥97%	
Basic parameters Pixel pitch Pixel structure Pixel density Module resolution Module size Cabinet size Single point brightness chroma correction White balance brightness Color temperature Horizontal viewing angle Vertical viewing angle Visible distance Brightness uniformity Contrast Signal processing bits Grayscale Control distance Drive mode Control method Input signal mode Frame change frequency Refresh rate Control method Brightness adjustment rang Continuous working time Typical life span Protection level Range of working temperatur Working humidity range Storage temperature range Electrical parameters Pixel structure Pixel density Module resolution Module resolution Module size Cabinet size Single point brightness chroma correction White balance brightness Color temperature Horizontal viewing angle Visible distance Brightness uniformity Control distance Drive mode Control method Input signal mode Frame change frequency Refresh rate Control method Brightness adjustment range Continuous working time Typical life span Protection level Range of working temperatur Working humidity range Storage temperature range Departing Voltage Power supply requirements		≥97% ≥3000:1	
		65536	
Processing	-	Network cable:100m, optical fiber:10km	
_		High gray scale constant current source	
	Drive mode	driver IC	
		Category 5e twisted pair network cable	
	Control method	(less than 100m)	
	COULTLOT INCCITOR	Multi-mode optical fiber(100m~500m)	
		Single-mode optical fiber(500m~10Km)	
		4K ultra-high definition images	
		43/1scan	
		AV/CVBS/VGA/DVI/HDMI/SDI/DP	
		≥60HZ	
		≥3840HZ	
		Synchronize/Synchronous asynchronous	
	Brightness adjustment range	Stepless adjustment from 0 to 100	
T 7	Continuous working time	≥72Hours	
_	Typical life span	100, 000 Hours	
parameters	Protection level	IP43	
	Range of working temperature	-20 °C to 60 °C	
	Working humidity range	10 %- 80% RH no condensation	
	Storage temperature range	-20 ℃ to 60 ℃	
Electrical	Operating Voltage	DC: 4. 2-5V	
parameters	Power supply requirements	AC: $220 \times (1 \pm 10\%) \text{ V}, 50 \times (1 \pm 5\%) \text{ Hz}$	
	Maximum power consumption	650 W/m²	
	Average power consumption	230 W/m²	

- 2. Materials and schematic diagram
 - ◆ Good heat dissipation performance, arbitrary splicing, seamless splicing
 - ◆ 3840 refresh rate, high grayscale
 - ◆ Total black light, high contrast
 - ◆ No fan, silent
 - ◆ Seamless splicing and quick installation



Product information

◆ LED light

We use high-end chip-packaged LED lights from world-renowned manufacturers to provide customers with a variety of choices. At the same time, the service life and display quality of the display are fully guaranteed.

SMD full color 2020/1515/1212/1010 series: full black body



◆ Driver IC

It adopts high refresh rate, high grayscale constant current driver IC from the world's leading manufacturers, with excellent driving performance, stable and reliable.

◆ PCB board

The multi-layer circuit design is used to ensure uniform current distribution on the light panel and good heat dissipation, prevent color blocks from appearing under low grayscale conditions, and enhance anti-electromagnetic interference capabilities.

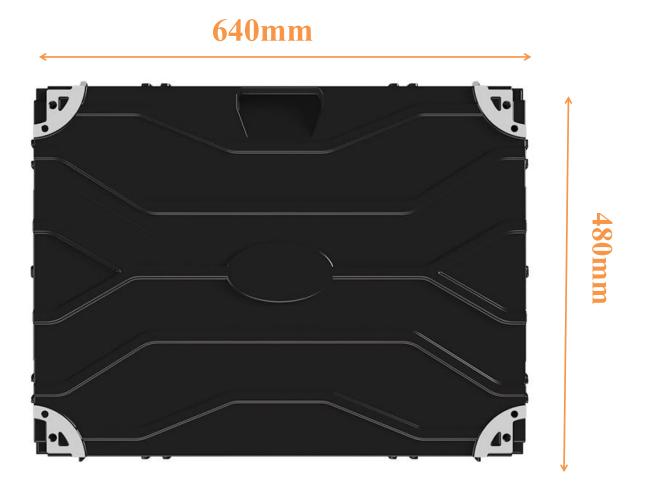
The boards are made from high-quality manufacturers in the industry: Shengyi, Jiantao (KB), etc.

◆ Drive and control

Each module is controlled by an independent control card, which has higher integration, stronger stability, better display effect and high refreshed, dedicated 14BIT high grayscale, high refresh drive constant current IC, unique blanking circuit, protects LED, prevents surge

leakage; supports system multi-channel redundant backup, module point-by-point chromaticity correction, and double power supply backup.

Cabinet: 640*480mm A Alloy Die Casting Cabinet (Front maintenance)



I Cabinet Features

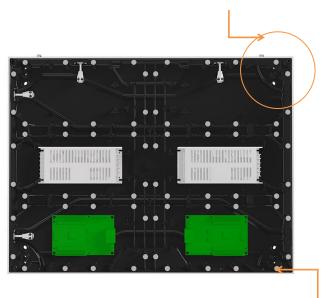
- 1.Fast cooling---excellent heat dissipation performance to protect the modular circuit .
- $2. Anti-interference---special\ anti\ electromagnetic\ interference\ function\ .$
- 3. Hard connection installation---the module will light up as soon as it is pasted.

- 4. Easy installation---installed by quick lock for 20s only.
- 5. High precision---seamiess splicing though CNC machining .
- 6. High universality---can be processed according to module drawing, used for indoor .
- 7. Easy to maintain---cabinet can be removed from steel structure in front .
- 8. High cost-effective---large-scale production, complete prduction & supply chain.



Size	W640*H480*D50(mm)
Weight	4.3kg
Module	P2.5/P2/P1.86/P1.667/P1.538/P1.25
Material	Aluminium alloy
Installation	Lifting, fixed installation
Use of the environment	Indoor IP30
Included accessories	Fast lock, handle, system/power installation plate, connecting
	piece
Cabinet color	Black,silvery

Installation hole for front maintenance connecting piece



Front maintenance magnet

Related Products

1.PCB Board:P2.5/P2/P1.86/P1.667/P1.538/P1.25

2.Suite Size:320mm*160mm

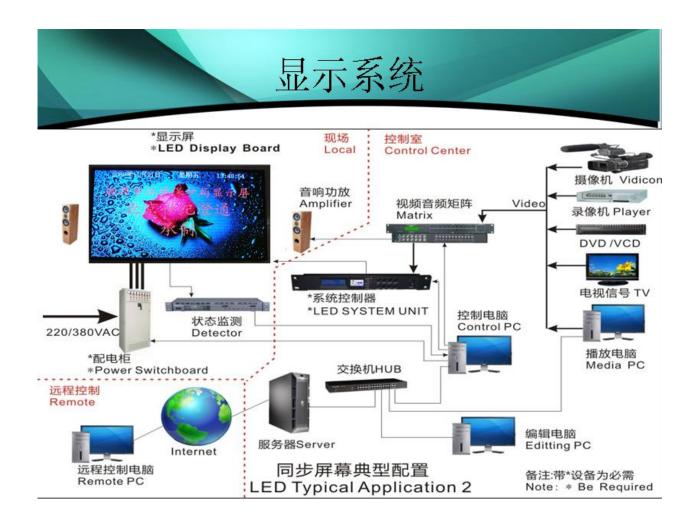
3.Flight Case: 5PCS cabinet in one case,6PCS cabinet in one case

4. Hanging beam: one beam holds 1PCS cabinet

5.Power Supply: 200W-5V 40A, 400W-5V 80A

6.Power Connector: 20A 3*2.5 National standard

System control topology diagram



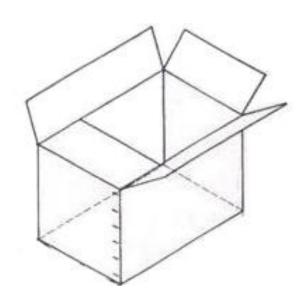
Reliability experiment

Category	Experimental items		Reference standards		Experimental conditions	Duration	Acceptance criteria	
LED Luminous tube								
Environmen tal experiment	Temperature cycle	JESD22-A104-A		-40 °C \sim 25 °C \sim 100 °C \sim 25 °C 30 minutes,5 minutes,30 minutes,5 minutes		Loop 100 times	0/50	
	Thermal shock	JESD22-A106		3	-40°C ~100°C 0 minutes,30 minutes	Loop 100 times	0/50	
	High temperature storage	JIS C 7021 (1977)B-11			Ta=60°C RH=90%	1000 hours	0/50	

	Norma1		Ta=25℃			
Lifespan	temperature	 JESD22-A108-A	Test conditions: when	1000 hours	0/50	
	life test	JESD22-A100-A	powered on and lit	1000 Hours	0/ 50	
	High		powered on and iit			
experiment	temperature		Ta =85℃ RH=85%			
	life	JESD22-A101	Test conditions: when	1000 hours	0/50	
	experiment		powered on and lit			
Mechanical			200 1 20 1 20001			
vibration	Mechanical	MIL-STD-883	20G minutes,20 to 2000Hz		0/50	
experiment	vibration	Method 2007	4 cycles, 4 minutes.Each,X,Y,Z			
		LED	Finished unit box			
			After storage for 4 hours at			
			(-40 ± 2) OC and recovery at			
	Low		room temperature for 4			
	temperature	GB2423. 2	hours, the display mode and	8 hours	0/50	
	storage test	052120.2	uniformity are normal with	0 110012	0, 00	
Environmen			no abnormalities and no			
			out-of-control points.			
tal storage			After storage for 4 hours at			
experiment			$(60\pm2)0$ C and recovery at			
	High		normal temperature for 4		0/50	
	temperature	GB2423.2	hours, the display mode and	8 hours		
	storage test		uniformity are normal with			
			no abnormalities and no			
			out-of-control points.			
	Normal		Ta=25℃			
	temperature		72 hours of non-stop power	72 hours	0/50	
Aging experiment	aging test		on and display playback			
			Under the conditions of (40			
			$\pm 2)$ 0C, power on for 8 hours			
	High	GD0400 0 00	and perform inspections	0.1	0/50	
	temperature	GB2423. 2-89	every hour. The display mode	8 hours		
	aging test		and uniformity are normal with no abnormalities and no			
Mechanical			out-of-control points. Vibration frequency is			
vibration	Mechanical	GB6587. 4-86	5HZ-55HZ-5HZ, amplitude	5 hours	0/50	
experiment	vibration	000001.4 00	0.19mm, 5 minutes	2 Hours	0, 00	
CVhoriment			o. ramm, o minuces			

5.Packing





Note: 7 unit module packed in one carton box using imported high-quality cartons.

Reminder of matters needing attention

Usage environment

- 1. This product is an indoor display screen;
- 2. Avoid use in high temperature, high humidity, high acid/alkali/salt environments;
- 3. Keep away from flammable items, gases and dust;
- 4. The normal operating ambient temperature of this product is $-20\sim50\,^{\circ}\text{C}$, and the optimal ambient temperature is $-10\sim40\,^{\circ}\text{C}$;
- 5. The storage temperature is -30~60°C, avoid storage in high temperature, high humidity, high

acid/alkali/salt environment; keep away from flammable items and gas storage;

6. Avoid strong collisions and collisions with sharp objects during transportation;

Operate

- 1. This product is powered by DC +5V (operating voltage: 4.5~5.2V). AC power supply is prohibited; the power terminals are prohibited from being connected reversely;
- 2. If this product is faulty during the warranty period, please send it back to our company for repair, or perform repairs under the guidance of our after-sales personnel;
- 3. When disassembling/installing the product, be sure to operate carefully to avoid tools hitting the product;
- 4. Lightning protection and anti-static work should be done during operation and use; the box and steel structure should be grounded;
- 5. During use of this product, the power cannot be turned on and off continuously. The two operations should be separated by at least 1 minute;
- 6. This product cannot be turned off for a long time. It is recommended to use it once every half month and power it on for 4 hours. In a high-humidity environment, it is recommended to use it once a week and power it on for 4 hours.
- 7. This product does not allow playing the highest brightness all-white picture for more than half an hour. It is recommended to play mainly dynamic videos;

Clean

To clean the surface of the module, please use a soft-bristled brush and brush gently. It is prohibited to use any liquid substance to clean the surface of the LED module,

otherwise the SMD LED may be damaged.

Moisture-proof and storage requirements

- 1. After opening the package, SMD LED products must be stored in an environment with a temperature <30°C and a humidity <60%.
- 2. If the screen has not been used for more than 3 days, the preheating lighting method needs to be used every time the screen is lit: 30%-50% brightness is preheated for 4-8 hours, and then adjusted to normal brightness (80%-100%) lights up the screen body to eliminate moisture so that there is no abnormality during use.
- 3. If the screen has not been used for more than 7 days, the preheating lighting method must be used every time the screen is lit: 30%-50% brightness is preheated for more than 12 hours, and then adjusted to normal brightness (80%-100%) %) lights up the screen to eliminate moisture so that there is no abnormality during use.

The operation process is as follows: Lights up during preheating normal use





LED screen normal brightness

More than 3 days, LED screen (30%-50% brightness) preheating for 4-8 hours

	More than 7	days, LED screen	(30%-50%)	brightness)	preheating for	r more than 12 hours
--	-------------	------------------	-----------	-------------	----------------	----------------------

⇒ : Note: Our company will continue to upgrade and improve existing products. If the specifications change, we will notify you separately.

The right to interpret models and technical indicators belongs to our company.