



*报告编号./* Report No.; PNS230519224 02001







# UN38.3 Test Report



B	THE	THE	THE	wi di	AD.
检测人 Tester	影叶	审核人 Reviewer イレイ	(') 1	批准人 Approver	
项目工程师	i / Project Engineer	资深工程师 / Senior	Engineer	主管工程师+Chief Engineer	







Report No.: PNS230519224 02001

<

#### UN38.3, Seventh Edition

**TEST REPORT** 

Recommendations on transport of dangerous goods, manual of test and criteria, Section 38.3 - Lithium metal and lithium ion Batteries

Report Reference No	PNS230519224 02001
Date of issue	2023-05-27
Total number of pages	19 pages
Testing Laboratory 检测单位	<b>GUANGDONG UTL CO., LTD.</b> 广东联鼎检测科技有限公司
Address: 地址	Lianding Testing Building, No.18 Center Road of Yayuan Industrial Zone, Nancheng District, Dongguan, Guangdong, China. 东莞市南城街道雅园工业区中心路18号联鼎检测大厦
Applicant's name: 委托单位:	Eitai(Xiamen) New Energy Technology Co., Ltd 盈泰(厦门)新能源科技有限公司
Address: 地址:	Unit 2101 NO.8, Chengyi North Street, Software Park Phase III, High-tech Zone, Xiamen City, China 厦门火炬高新区软件园三期诚毅北大街8号2101室之一
Factory's name: 生产单位	<b>TGPRO New Energy Technology Co., Ltd</b> 东莞市拓嘉新能源科技有限公司
Address: 地址	16 Hengxing Road, Liaobu Town, Dongguan city, Guangdong Province, China 广东省东莞市寮步镇横星路16号
Phone number/联系方式:	+86-0769-81879139
Email/邮件地址	linyun@tgpropower.com
Website/网址:	N/A
Test specification/测试规范	
Standard	ST/SG/AC.10/11/Rev.7/Amend.1/Section 38.3
Test procedure	N/A
Non-standard test method	N/A
Test item description/样品名称:	LiFePO4 Battery pack / 磷酸铁锂电池组
Trade Mark/商标:	N/A
Model/Type reference/型号::	22-01-600035
Ratings/规格::	48V, 100Ah, 4800Wh

 Address: Lianding Testing Building, No.18 Center Road of Yayuan Industrial Zone, Nancheng District, Dongguan, Guangdong, China.

 Tel:
 86-769-3893 3228
 Email: utl@gdutl.com



Page 2 of 19

### Report No.: PNS230519224 02001

### Page 3 of 19

Summary of testing: 测试信息概要 <b>:</b>			
Tests performed (name of test and tes 测试项目(测试命名及条款)	st clause):	THE	ATT .
	Test Conclusion 测试结论		
Test(s) 测试项目			<b>Conclusion</b> 单项结论
T.1: Altitude simulation / 高度模拟		$\sim$	Pass / 通过
T.2: Thermal test / 温度试验	0, 0	22	Pass / 通过
T.3: Vibration / 振动			Pass / 通过
T.4: Shock / 冲击			Pass / 通过
T.5: External short circuit / 外部短路			Pass / 通过
T.6: Crush/ 挤压	A		Pass / 通过
T.7: Overcharge / 过充电	Or State	O.	Pass / 通过
T.8: Forced discharge / 强制放电			Pass / 通过

**TEST REPORT** 

Sample Status: 样品状况:

侍品状况:	11 m		$\langle \rangle$
<b>Test(s)</b> 测试项目	Sample Number 样品编号	Sample Status 样品状态	
T 4. T 5	SLine-2-1~SLine-2-2	at first cycle, in fully charged states. 第一次循环充放电周期后完全充电状态的电池。	
1.1~1.5	SLine-2-3~SLine-2-4	after twenty-fifth cycles ending in fully charged states. 第二十五次循环充放电周期后完全充电状态的电池。	
	SLine-2-1~SLine-2-5	at first cycle at 50% of the design rated capacity. 第一次循环充放电周期充电至标称容量的50%状态的电芯	
T.6	SLine-2-6~SLine-2-10	after twenty-fifth cycles ending at 50% of the design rated capacity. 第二十五次循环充放电周期充电至标称容量的50%状态的电芯。	
т 7	SLine-1-5~SLine-1-6	at first cycle, in fully charged states. 第一次循环充放电周期后完全充电状态的电池。	
1.7	SLine-1-7~SLine-1-8	after twenty-fifth cycles ending in fully charged states. 第二十五次循环充放电周期后完全充电状态的电池。	
то	SLine-2-11~SLine-2-20	at first cycle, in fully discharged states. 第一次循环充放电周期完全放电状态的电芯。	
1.000	SLine-2-21~SLine-2-30	after twenty-fifth cycles ending in fully discharged states. 第二十五次循环充放电周期后完全放电状态的电芯。	
	Test(s) 测试项目 T.1~T.5	Test(s)         Sample Number 样品编号           测试项目         样品编号           T.1~T.5         SLine-2-1~SLine-2-2           T.1~T.5         SLine-2-3~SLine-2-4           T.6         SLine-2-1~SLine-2-5           T.6         SLine-2-6~SLine-2-10           T.7         SLine-1-5~SLine-1-6           T.7         SLine-1-7~SLine-1-8           SLine-2-11~SLine-2-20         SLine-2-11~SLine-2-20	Test(s) 測试项目Sample Number 样品编号Sample Status 样品状态Number 測试项目Kample Number 样品编号At first cycle, in fully charged status. 第一次循环充放电周期后完全充电状态的电池。T.1~T.5SLine-2-1~SLine-2-2at first cycle, in fully charged states. 第一次循环充放电周期后完全充电状态的电池。SLine-2-3~SLine-2-4after twenty-fifth cycles ending in fully charged states. 第二十五次循环充放电周期充电至标称容量的50%状态的电芯T.6SLine-2-1~SLine-2-5at first cycle at 50% of the design rated capacity. 第一次循环充放电周期充电至标称容量的50%状态的电芯T.6SLine-2-6~SLine-2-10after twenty-fifth cycles ending at 50% of the design rated capacity. 第二十五次循环充放电周期后完全充电状态的电池。T.7SLine-1-5~SLine-1-6at first cycle, in fully charged states. 第一次循环充放电周期后完全充电状态的电池。T.7SLine-1-7~SLine-1-8after twenty-fifth cycles ending in fully charged states. 第二十五次循环充放电周期后完全充电状态的电池。T.8SLine-2-11~SLine-2-20after twenty-fifth cycles ending in fully charged states. 第一次循环充放电周期后完全充电状态的电池。T.8SLine-2-11~SLine-2-20after twenty-fifth cycles ending in fully discharged states. 第一次循环充放电周期完全放电状态的电芯。

The test results: Pass

测试结果: 通过

 Address: Lianding Testing Building, No.18 Center Road of Yayuan Industrial Zone, Nancheng District, Dongguan, Guangdong, China.

 Tel:
 86-769-3893 3228

 Email:
 utl@gdutl.com

 http:
 //www.gdutl.com



Tes	st item particulars		0.		0.		0.	0
	品信息:							
Cel 电范	ll type <sup>达</sup> 型号	and the		IFPE1	00	A.	THE	×.
	minal Voltage of cell 芯额定电压	Ť		3.2V		0		
	ted Capacity of cell 芯额定容量		~	: 100Ah	A.		<u>.</u>	
	ttery Type 也类型	Ç.	<u> </u>	: Li-ion l 锂离子			app	Ś
App 颜色	pearance ≝			: Black 黑色				
	mber of cell 达数量			: 15pcs(	15S1P)		A	6
Din 尺寸	nension(mm) 宁	0,		500mn	n(max) ×44:	2mm(max)	× 178mm(max)	
	st case verdicts 式判定	~	~		~		~	
	st case does not appl 定不适用于测试对象	y to the test o	bject	: N/A	Chills		Chills.	Ś
	st item does meet the 式符合规定	requirement		: P(Pass	5)			
	st item does not meet 式不符合规定	the requirem	ent	: F(Fail)			ALL ALL	ñ
Tes	sting 测试	0		0		9	0	
	<b>te of receipt of test ite</b> 羊日期	m		···· <sup>:</sup> 2023-0	05-05			
/ ~ ~	te(s) of performance。 式周期	of test	Alle -	: <sup>:</sup> 2023-0	95-08 to 202	23-05-26	AN	
Ge	neral remarks 备注				$\bigcirc$		$\bigcirc$	
除 The 本 * (Se "(见	s report shall not be 非全部复制,未经本驾 e test results present 股告的测试结果仅对道 ee remark #)" refers t L注#)" 指报告的备注。	S验室书面批i ed in this rep ≤检样品负责 o a remark a	生不得部分复 ort relate only ppended to th	制。 / to the item ne report.	tested.	oval of the	testing laborato	эгу.
本打	roughout this report a 很告中以点代替小数点	, , , ,						
be anc indi	cording to the Standa tested according to t d Battery Cell as afor ividual test record. 照标准要求,单电芯印	he testing rec ementioned. 且池(电池包)被	quirements fo For testing de 故视作"电芯'	r "Cell". This etails, please ' (电池芯),	testing incl refer to Ta 以 "电芯"	uded the sa ble of Test	imples of Batte Conclusion an 测试,本测试巧	ery Pack d



∽品信息:	duct inforr	nation:							
he main fea ≝品主要信息		s model are	e shown as	below:					
一	590 F.	- Our	Neminal	Newsingl	Maxim	Marinauna	Maximatum		1
Model 型号	Rated capacity 额定容量	Nominal voltage 标称电压	Nominal Charge Current 额定充电 电流	Nominal Discharge Current 额定放电 电流	Maximum Charge Current 最大充电 电流	Maximum Discharge Current 最大放电 电流	Maximum Charge Voltage 最大充电 电压	Cut-off Voltage 放电截 止电压	
Battery / 电剂	t S	2	Ś	5	Qu		an		
22-01- 600035	100Ah	48V	50A	50A	100A	100A	54.6V	40.5V	
Cell / 电芯		2		2		ž		8	
IFPE100	100Ah	3.2V	50A	50A	100A	100A	3.6V	2.5V	
onducted us	sing not othe	erwise teste	d cells.			) battery. Tests 新的电芯进行		shall be	
onducted us 则试T.1-T.5彡	sing not othe 页按顺序依初 quantify the	erwise teste 欠在同一组间 e mass loss	d cells. 电芯或电池	上进行。 <b>T.6</b>		新的电芯进行		shall be	
onducted us 则试T.1-T.5彡 . In order to	sing not othe 页按顺序依没 quantify the 如下公式计	erwise teste 欠在同一组间 e mass loss 十算: <u>M2)</u> ×100	ed cells. 且芯或电池 , the follow	上进行。 <b>T.6</b>	和T.8须用全	新的电芯进行		shall be	
onducted us 则试T.1-T.5% . In order to 质量损失按照 Mass loss (% Where M1 is ne values in	sing not othe 页按顺序依视 如下公式计 6) = $\frac{(M1-M)}{M}$ the mass b Table 38.3.	erwise teste 次在同一组间 e mass loss 计算: <u>M2)</u> 1 efore the te 1, it shall be	ed cells. 电芯或电池, , the follow st and M2 e considere 重量。若尿	上进行。T.6 ing procedur is the mass a ed as "no ma	和T.8须用全. re is provided after the test ss loss". 过Table 38.3	新的电芯进行	<sup>-</sup> 测试。 loss does no	ot exceed	
onducted us 则试T.1-T.5% . In order to 质量损失按照 Mass loss (% Where M1 is ne values in 11是测试前前	sing not othe 页按顺序依况 quantify the 强如下公式计 $6) = \frac{(M1 - M)}{M}$ the mass b Table 38.3. 的重量,M2	erwise teste 次在同一组间 e mass loss 计算: <u>M2)</u> 1 efore the te 1, it shall be	ed cells. 电芯或电池, , the follow , st and M2 e considere 重量。若质 Table	上进行。T.6 ing procedur is the mass a ed as "no ma 适量损失不超 38.3.1 Mass	和T.8须用全. re is provided after the test ss loss". 过Table 38.3 s loss limit	新的电芯进行 d: When mass	<sup>-</sup> 测试。 loss does no	ot exceed	
onducted us 则试T.1-T.5% . In order to 质量损失按照 Mass loss (% Where M1 is ne values in 11是测试前前	sing not othe 页按顺序依况 quantify the 我如下公式计 $6) = \frac{(M1 - M)}{M}$ the mass b Table 38.3. 的重量,M2	erwise teste $\chi$ 在同一组 e mass loss 十算: $\frac{M2}{1} \times 100$ efore the te 1, it shall be 足测试后的 Mass M of ca M <	ed cells. 电芯或电池, , the follow st and M2 e considere 重量。若成 Table ell or batter 1 g	上进行。T.6 ing procedur is the mass a ed as "no ma 适量损失不超 38.3.1 Mass	和T.8须用全. re is provided after the test ss loss". 过Table 38.3 s loss limit	新的电芯进行 t: . When mass 3.1中的值即可 s loss limit 0.5%	<sup>-</sup> 测试。 loss does no	ot exceed	
onducted us 则试T.1-T.5% . In order to 质量损失按照 Mass loss (% Where M1 is ne values in 11是测试前前	sing not othe 页按顺序依况 quantify the 我如下公式计 $6) = \frac{(M1 - M)}{M}$ the mass b Table 38.3. 的重量,M2	erwise teste $\chi$ 在同一组 e mass loss 十算: $\frac{M2}{1} \times 100$ efore the te 1, it shall be 是测试后的	ed cells. 电芯或电池, , the follow , the follow st and M2 e considere 重量。若周 Table ell or batter 1 g I ≤ 75 g	上进行。T.6 ing procedur is the mass a ed as "no ma 适量损失不超 38.3.1 Mass	和T.8须用全. re is provided after the test ss loss". 过Table 38.3 s loss limit	新的电芯进行 d: When mass 3.1中的值即可 s loss limit	<sup>-</sup> 测试。 loss does no	ot exceed	

Address: Lianding Testing Building, No.18 Center Road of Yayuan Industrial Zone, Nancheng District, Dongguan, Guangdong, China. Tel: 86-769-3893 3228 Email: utl@gdutl.com http: //www.gdutl.com



Report No.: PNS230519224 02001

 UN 38.3

 Clause
 Requirement + Test

 Result - Remark
 Verdict

38.3.4.1	Test T.1: Altitude simulation/高度模拟		Р	
- ST	Test cells and batteries shall be stored at a pressure of 11.6 kPa or less for at least six hours at ambient temperature (20±5°C)/将电芯和电池在 温度为20±5°C、大气压力不大于11.6kpa的环境中 贮存不少于6个小时。	due de	P	
	Cells and batteries meet this requirement if there is no leakage, no venting, no disassembly, no rupture and no fire and if the open circuit voltage of each test cell or battery after testing is not less than 90% of its voltage immediately prior to this procedure. The requirement relating to voltage is not applicable to test cells and batteries at fully discharged states. /电芯和电池符合要求:无漏液、无排气、无解体、 无破裂以及无着火现象: 电芯或电池测试后的开路 电压不低于测试前开路电压的90%。此项关于电压 方面的要求不适用于完全放电后的电芯和电池。	No leakage, no venting, no disassembly, no rupture and no fire. / 无漏液、无排气、无 解体、无破裂以及无着火现 象。 See test data for details. / 详见测试数据。	P	
38.3.4.2	Test T.2: Thermal test/温度试验		Р	~
	Test cells and batteries are to be stored for at least six hours at a test temperature equal to 72±2°C, followed by storage for at least six hours at a test temperature equal to - 40±2°C. The maximum time interval between test temperature extremes is 30 minutes. This procedure is to be repeated 10 times, after which all test cells and batteries are to be stored for 24 hours at ambient temperature (20 ±5°C). /首先将样品放在72±2°C的环境中放置至少6 个小时,然后放在-40±2°C的环境中放置至少6个小 时。温度转换的最大间隔时间为30分钟。如此循环 10次,最后将样品放在20±5°C的环境中静置24小 时。		P	
	For large cells and batteries the duration of exposure to the test temperature extremes should be at least 12 hours. /对于大电芯和大电池,在高温和低温中放置的时间最少12个小时。		Р	
ST -	Cells and batteries meet this requirement if there is no leakage, no venting, no disassembly, no rupture and no fire and if the open circuit voltage of each test cell or battery after testing is not less than 90% of its voltage immediately prior to this procedure. The requirement relating to voltage is not applicable to test cells and batteries at fully discharged states. /电芯和电池符合要求:无漏液、无排气、无解体、 无破裂以及无着火现象;电芯或电池测试后的开路 电压不低于测试前开路电压的90%。此项关于电压 方面的要求不适用于完全放电后的电芯和电池。	No leakage, no venting, no disassembly, no rupture and no fire. / 无漏液、无排气、无 解体、无破裂以及无着火现 象。 See test data for details. / 详见测试数据。	P	J.

Address: Lianding Testing Building, No.18 Center Road of Yayuan Industrial Zone, Nancheng District, Dongguan, Guangdong, China.Tel:86-769-3893 3228Email:utl@gdutl.comhttp://www.gdutl.com



UN 38.3

Report No.: PNS230519224 02001

Page 7 of 19

Clause	Requirement + Test	Result - Remark	Verdict
38.3.4.3	Test T.3: Vibration/振动	~	Р
	Cells and batteries are firmly secured to the platform of the vibration machine without distorting the cells in such a manner as to faithfully transmit the vibration. The vibration shall be a sinusoidal waveform with a logarithmic sweep between 7 Hz and 200 Hz and back to 7 Hz traversed in 15 minutes. This cycle shall be repeated 12 times for a total of 3 hours for each of three mutually perpendicular mounting positions of the cell. One of the directions of vibration must be perpendicular to the terminal face. /样品必须牢固地安装在振动台 台面上。振动以正弦波形式,以7Hz增加至200Hz, 然后减少回到7Hz为一个循环,一个循环持续15分 钟的对数前移传送。对样品从三个互相垂直的方向 上循环12次,每个方向3个小时,共9个小时。其中 一个振动方向必须是垂直样品的极性平面。	UTIE UTIE	F P
	The logarithmic frequency sweep shall differ for cells and batteries with a gross mass of not more than 12 kg (cells and small batteries), and for batteries with a gross mass of more than 12 kg (large batteries). /对于质量不大于12kg的样品(电芯 和小电池)和质量超过12kg的电池(大电池),对数扫 频不同,	CTIE CTIE	P
	For cells and small batteries: from 7 Hz a peak acceleration of 1 gn is maintained until 18 Hz is reached. The amplitude is then maintained at 0.8 mm (1.6 mm total excursion) and the frequency increased until a peak acceleration of 8 gn occurs (approximately 50 Hz). A peak acceleration of 8 gn is then maintained until the frequency is increased to 200 Hz. /对于电芯和小电池,对数扫频为:从 7Hz开始保持1gn的最大加速度直到频率为18Hz, 然后将振幅保持在0.8mm (总偏移1.6mm)并增加频 率直到最大加速度达到8gn (频率约为50Hz),将最 大加速度保持在8gn直到频率增加到200Hz。		N/A
di la constante de	For large batteries: from 7 Hz to a peak acceleration of 1 gn is maintained until 18 Hz is reached. The amplitude is then maintained at 0.8 mm (1.6 mm total excursion) and the frequency increased until a peak acceleration of 2 gn occurs (approximately 25 Hz). A peak acceleration of 2 gn is then maintained until the frequency is increased to 200 Hz. /对于大电池,对数扫频为:从7Hz开始	UNI	P

Address: Lianding Testing Building, No.18 Center Road of Yayuan Industrial Zone, Nancheng District, Dongguan, Guangdong, China. Tel: 86-769-3893 3228 Email: utl@gdutl.com http: //www.gdutl.com

保持1gn的最大加速度直到频率为18Hz,然后将振 幅保持在0.8mm (总偏移1.6mm)并增加频率直到最 大加速度达到2gn (频率约为25Hz),将最大加速度

保持在2gn直到频率增加到200Hz。



Report No.: PNS230519224 02001

Page 8 of 19

80	and the	UN 38.3	(1 <sup>12</sup>	and a	3	K
Clause	Requirement + Test		Result - Remark		Verdict	
SP.	no leakage, no venting and no fire during the the open circuit voltag directly after testing in mounting position is no voltage immediately por requirement relating to test cells and batteries /电芯和电池符合要求: 无破裂以及无着火现象 电压不低于测试前开路	eet this requirement if there is g, no disassembly, no rupture test and after the test and if e of each test cell or battery its third perpendicular ot less than 90% of its for to this procedure. The o voltage is not applicable to a tfully discharged states. 无漏液、无排气、无解体、 是: 电芯或电池测试后的开路 电压的90%。此项关于电压 全放电后的电芯和电池。	No leakage, no v disassembly, no n no fire. / 无漏液、 解体、无破裂以及 象。 See test data for 详见测试数据。	upture and 无排气、无 这无着火现	P	
38.3.4.4	Test T.4: Shock/冲击			/	P	
- Cr	testing machine by me	s shall be secured to the eans of a rigid mount which ng surfaces of each test 固定住每个样品。		S	Р	
	150 gn (or Acceleration smaller) and pulse dur cells and large batterie half-sine or peak acce	ation of 6 milliseconds, large es shall be subjected to a leration of 50 gn (or	ST.	State -	Ρ	
- Star	Acceleration(g <sub>n</sub> )= √ <sup>-</sup> , pulse duration of 11 m 池以峰值为150 g <sub>n</sub> (或-	$\frac{0000}{mass}$ , which is smaller) and illiseconds/对小电芯或小电 $\sqrt{\left(\frac{100850}{mass}\right)}$ 中的较小值)	THE			
	大电池组须经受最大加	30000	511th	THE		Č
-	shocks in the positive in the negative direction perpendicular mountinn battery for a total of 18 个互相垂直的电池安装	all be subjected to three direction and to three shocks on in each of three mutually g positions of the cell or shocks. /每个样品必须在三 方位的正方向经受三次冲 三次冲击,总共经受18次冲	UTIP .		P	
$\sim$		A Company	AP-	A .		L

 Address: Lianding Testing Building, No.18 Center Road of Yayuan Industrial Zone, Nancheng District, Dongguan, Guangdong, China.

 Tel:
 86-769-3893 3228

 Email:
 utl@gdutl.com

 http:
 //www.gdutl.com



Report No.: PNS230519224 02001

Page 9 of 19

<pre>A</pre>	UN 38.3	her the	~
Clause	Requirement + Test	Result - Remark	Verdict
	Cells and batteries meet this requirement if there is no leakage, no venting, no disassembly, no rupture and no fire and if the open circuit voltage of each test cell or battery after testing is not less than 90% of its voltage immediately prior to this procedure. The requirement relating to voltage is not applicable to test cells and batteries at fully discharged states. / 电芯和电池符合要求: 无漏液、无排气、无解体、 无破裂以及无着火现象; 电芯或电池测试后的开路 电压不低于测试前开路电压的90%。此项关于电压 方面的要求不适用于完全放电后的电芯和电池。	No leakage, no venting, no disassembly, no rupture and no fire. / 无漏液、无排气、力 解体、无破裂以及无着火现 象。 See test data for details. / 详见测试数据。	
38.3.4.5	Test T.5: External short circuit/外部短路		Р
S.	The cell or battery to be tested shall be temperature stabilized so that its external case temperature reaches 57±4°C. /保持测试环境温度稳 定在57±4°C,以便样品外表温度达到57±4°C。	THE .	S P
	The cell or battery at 57 ± 4°C shall be subjected to one short circuit condition with a total external resistance of less than 0.1 ohm. This short circuit condition is continued for at least one hour after the cell or battery external case temperature has returned to 57±4°C, or in the case of the large batteries, has decreased by half of the maximum temperature increase observed during the test and remains below that value. /在环境温度57±4°C的条 件下,将样品正负极用小于0.1欧姆的总电阻回路进 行短路,样品的外表温度恢复到57±4°C之后保持短 路状态1小时以上;对于大电池,电池温度降低至最 高温升值的一半时实验结束。		P
STR.	Cells and batteries meet this requirement if their external temperature does not exceed 170°C and there is no disassembly, no rupture and no fire during the test and within six hours after the test./ 电芯和电池符合要求: 在测试过程中以及之后6个小 时内,外表温度不超过170°C,并且无解体、无破 裂和无着火现象发生。	No disassembly, no rupture and no fire. / 无解体、无破裂 以及无着火现象发生。 See test data for details. / 详见测试数据。	P کا
38.3.4.6	Test T.6: Impact / Crush/撞击/挤压	A Charles	P P
0)	Test procedure – Impact (applicable to cylindrical cells not less than 18.0 mm in diameter) /撞击(适合 于直径大于等于18.0mm的圆柱形电芯)	Prismatic cell / 棱柱形电芯	N/A





Report No.: PNS230519224 02001

Page 10 of 19

JUN _	UN 38.3	011	an	1	<
Clause	Requirement + Test	Result - Remark		Verdict	
	The sample cell or component cell is to be placed on a flat smooth surface. A 15.8 mm±0.1mm diameter, at least 6 cm long, or the longest dimension of the cell, whichever is greater, Type 316 stainless steel bar is to be placed across the centre of the sample. A 9.1 kg±0.1 kg mass is to be dropped from a height of 61±2.5 cm at the intersection of the bar and sample in a controlled manner using a near frictionless, vertical sliding track or channel with minimal drag on the falling mass. The vertical track or channel used to guide the falling mass shall be oriented 90 degrees from the horizontal supporting surface. /将样品放在一个 平坦的光滑平面上。将一直径为15.8 mm± 0.1mm, 长度不小于6cm的316不锈钢棒横过样品中部放置 后,将一质量为9.1 kg±0.1 kg的重物从61±2.5 cm的 高度落向样品。	JI <sup>D</sup>	UTID UTID	N/A	
	The test sample is to be impacted with its longitudinal axis parallel to the flat surface and perpendicular to the longitudinal axis of the 15.8 mm±0.1mm diameter curved surface lying across the centre of the test sample. Each sample is to be subjected to only a single impact. /接受撞击的样 品,纵轴应与平坦的表面平行并与横放在样品中心 的直径15.8 mm±0.1mm弯曲表面的纵轴垂直。每一 个样品只接受一次撞击。	(TIP)	STAR.	N/A	~
Ś	Test Procedure – Crush (applicable to prismatic, pouch, coin/button cells and cylindrical cells less than 18.0 mm in diameter). /挤压 (适用于棱柱形、 袋状、硬币/纽扣电芯和直径小于18.0mm的圆柱形 电芯)	Prismatic cell / 棱	主形电芯	Р	
	A cell or component cell is to be crushed between two flat surfaces. The crushing is to be gradual with a speed of approximately 1.5 cm/s at the first point of contact. The crushing is to be continued until the first of the three options below is reached. /将样品 放在两个平面之间挤压,挤压力度逐渐加大,在第 一个接触点上的速度大约为1.5cm/s。挤压持续进 行,直到出现以下三种情况之一	0	UTILE .	P	~
0	(a) The applied force reaches 13 kN±0.78 kN; /施 加力达到13 kN±0.78 kN	0.	O	Р	
	(b) The voltage of the cell drops by at least 100 mV; /样品的电压下降至少100mV			N/A	
STO -	(c) The cell is deformed by 50% or more of its original thickness. /电池变形达原始厚度的50%以上。	(1 <sup>1)</sup>	one	N/A	2

Report No.: PNS230519224 02001

Page 11 of 19

in all	and the	UN 38.3	at the second se	atte	K
Clause	Requirement + Test		Result - Remark	Verdict	
1	cell shall be crushed by flat surfaces. For cylind shall be applied perper axis. /棱柱形或袋状电盘	ell shall be crushed by e widest side. A button/coin y applying the force on its frical cells, the crush force ndicular to the longitudinal 达应从最宽的一面施压。纽扣 I表面施压。圆柱形应从与纵	910	P	
	to one crush only. The observed for a further of conducted using test conducted using test co	5 h. The test shall be ells or component cells that en subjected to other tests. ,并且只经受一次施压。施		P	C
jî)	their external temperate and there is no disasse test and within six hour	tells meet this requirement if ure does not exceed 170°C embly and no fire during the s after this test. /电芯满足要 之后6个小时内,外表温度不 体和无着火现象发生。	无解体,无着火现 See test data for d 详见测试数据。	象发生。	Č
38.3.4.7	Test T.7: Overcharge/	过充电		Р	
Ś	the test shall be 24 hou the test shall be as follo	nended maximum ent. Tests are to be emperature. The duration of urs. The minimum voltage of ows: /在室温下,以2倍的制 电电流对样品充电,测试时		P	
	voltage is not more tha of the test shall be the maximum charge volta 果制造商宣称的充电电	ge of the battery or 22V. /如 压不超过18V,本测试的最 宣称的最大充电电压的两倍	Q11C	N/A	Č
Ś	voltage is more than 18 the test shall be 1.2 tim voltage. /如果制造商宣	curer's recommended charge 3V, the minimum voltage of nes the maximum charge 称的充电电压超过18V,本 该是制造商宣称的最大充电	e The voltage of the 65.52V, and the c 200A / 测试电压为 流为200A.	urrent is 🔍 🦾	
SU.		ly and no fire during the test after the test. /在测试中和测 E解体和无着火现象。		象发生	Ś



-

Report No.: PNS230519224 02001

Page 12 of 19

N	(C)	ALC: NO	UN 38.3	and the	and the		ST -
1	Clause	Requirement + Test	-	Result - Remark	<u> </u>	Verdict	

~

38.3.4.8	Test T.8: Forced discharge/强制放电		Р	
	Each cell shall be forced discharged at ambient temperature by connecting it in series with a 12V D.C. power supply at an initial current equal to the maximum discharge current specified by the manufacturer. /在室温下,将单个电芯连接在12V的 直流电源上进行强制放电,此直流电源供给每个电 芯初始电流为制造商宣称的最大放电电流。		Р	1 and a state of the state of t
J.	The specified discharge current is to be obtained by connecting a resistive load of the appropriate size and rating in series with the test cell. Each cell shall be forced discharged for a time interval (in hours) equal to its rated capacity divided by the initial test current (in ampere). /指定的放电电流通 过串联在测试电芯上的合适大小和功率的负载来获 得,每个电芯的强制放电时间(小时)为额定容量除以 初始电流(安培)。	S S		
S.C.	There is no disassembly and no fire during the test and within seven days after the test. /在测试中和测 试完成后7天内,样品无解体和无着火现象发生。	No disassembly and no fire. /无解体和无着火现象发生。 See test data for details. / 详见测试数据。	P	(11 <sup>12</sup>

























Email: utl@gdutl.com http: //www.gdutl.com Tel: 86-769-3893 3228

Report No.: PNS230519224 02001

#### Test Data 测试数据

#### T.1 高度模拟(Altitude simulation)

~			1				
Sample No.	Befor 测词			r <b>test</b> 武后	Mass loss	Change ratio	Results
样品编号	Mass 质量 (kg)	Voltage 电压 (V)	Mass 质量 (kg)	Voltage 电压 (V)	质量损失(%)	电压比(%)	试验结果
SLine-2-1	44.3	50.0	44.3	49.9	0.000	99.800	Р
SLine-2-2	44.3	50.1	44.3	50.1	0.000	100.000	P 🔬
SLine-2-3	44.2	50.1	44.2	50.0	0.000	99.800	Р
SLine-2-4	44.2	50.0	44.2	49.9	0.000	99.800	Р
			. Disassembly mbly, no ruptu			Fire/着火 无解体,无破裂	,无着火.

#### T.2 温度试验(Thermal test)

Sample No.	Before test 测试前		After test 测试后		Mass loss	Change ratio	Results
样品编号	Mass 质量 (kg)	Voltage 电压 (V)	Mass 质量 (kg)	Voltage 电压 (V)	质量损失(%)	电压比(%)	试验结果
SLine-2-1	44.3	49.9	44.3	49.1	0.000	98.397	Р
SLine-2-2	44.3	50.1	44.3	49.2	0.000	98.204	P
SLine-2-3	44.2	50.0	44.2	49.3	0.000	98.600	Р
SLine-2-4	44.2	49.9	44.2	48.9	0.000	97.996	Р

A. Leakage/漏液; B. Venting/排气; C. Disassembly/解体; D. Rupture/破裂; E. Fire/着火

P. No leakage, no venting, no disassembly, no rupture, no fire/无漏液,无排气,无解体,无破裂,无着火





Page 13 of 19

Report No.: PNS230519224 02001

#### Test Data 测试数据

#### T.3 振动(Vibration)

Sample	∽ Befor 测词			r <b>test</b> 式后	Mass loss	Change ratio	Results
No. 样品编号	Mass 质量 (kg)	Voltage 电压 (V)	Mass 质量 (kg)	Voltage 电压 (V)	质量损失(%)	•	试验结果
SLine-2-1	44.3	49.1	44.3	49.0	0.000	99.796	Р
SLine-2-2	44.3	49.2	44.3	49.1	0.000	99.797	P 🚫
SLine-2-3	44.2	49.3	44.2	49.1	0.000	99.594	Р
SLine-2-4	44.2	48.9	44.2	48.7	0.000	99.591	Р
			. Disassembl mbly, no ruptu			Fire/着火 无解体,无破裂	,无着火.

#### T.4 冲击(Shock)

Sample No.	Before test 测试前		After test 测试后		Mass loss	Change ratio	Results
样品编号	Mass 质量 (kg)	Voltage 电压 (V)	Mass 质量 (kg)	Voltage 电压 (V)	质量损失(%)	电压比(%)	试验结果
SLine-2-1	44.3	49.0	44.3	48.9	0.000	99.796	Р
SLine-2-2	44.3	49.1	44.3	49.0	0.000	99.796	P
SLine-2-3	44.2	49.1	44.2	49.1	0.000	100.000	Р
SLine-2-4	44.2	48.7	44.2	48.6	0.000	99.795	Р

A. Leakage/漏液; B. Venting/排气; C. Disassembly/解体; D. Rupture/破裂; E. Fire/着火

P. No leakage, no venting, no disassembly, no rupture, no fire/无漏液,无排气,无解体,无破裂,无着火





Page 14 of 19

Report No.: PNS230519224 02001

#### Test Data 测试数据

#### T.5 外部短路(External short circuit)

	Sample No. 样品编号	Total circuit Resistance 回路总电阻 (mΩ)	Maximum Temperature, °C 最高温度(°C)	Results 试验结果
	SLine-2-1	85.3	57.8	Р
	SLine-2-2	74.9	57.7	Р
5	SLine-2-3	80.3	57.9	P Ø
	SLine-2-4	88.6	57.7	Р

#### T.6 挤压(Crush)

Sample No. 样品编号	Voltage before Test 试验前电压(V)	Maximum Temperature, °C 最高温度(°C)	Results 试验结果
SLine-1-1	3.289	23.1	Р
SLine-1-2	3.290	23.5	Р
SLine-1-3	3.287	23.3	P
SLine-1-4	3.286	23.4	P
SLine-1-5	3.292	23.4	Р
SLine-1-6	3.288	23.4	Р
SLine-1-7	3.286	23.3	Р
SLine-1-8	3.287	23.5	Р
SLine-1-9	3.289	23.6	Р
SLine-1-10	3.287	23.6	Р
Note/注: A. Disassembly/解体 P. No disassembly,	s; B. Fire/着火 no fire within 6 hours after the test/:	测试后6小时内无解体,无着火.	THE





Page 15 of 19



Report No.: PNS230519224 02001

#### Test Data 测试数据

Page 16 of 19

#### T.7 过充电(Overcharge)

Sample No. 样品编号	Voltage before Test 试验前电压(V)	<b>Results</b> 试验结果
SLine-2-5	50.1	Р
SLine-2-6	50.1	Р
SLine-2-7	50.0	Р
SLine-2-8	50.0	Р

#### T.8 强制放电(Forced discharge)

ę	Sample No. 样品编号	Voltage before Test 试验前电压(V)	Sample No. 样品编号	Voltage before Test 试验前电压(V)	Results 试验结果
	SLine-1-11	2.882	SLine-1-21	2.848	P
	SLine-1-12	2.873	SLine-1-22	2.866	Р
	SLine-1-13	2.880	SLine-1-23	2.872	P
	SLine-1-14	2.869	SLine-1-24	2.881	P
	SLine-1-15	2.865	SLine-1-25	2.869	Р
5	SLine-1-16	2.882	SLine-1-26	2.866	Р
S	SLine-1-17	2.893	SLine-1-27	2.892	Р
	SLine-1-18	2.888	SLine-1-28	2.871	Р
	SLine-1-19	2.871	SLine-1-29	2.883	Р
	SLine-1-20	2.869	SLine-1-30	2.858	Р
Note	e/注: isassembly/解体	· B Fire/着火	UTIP .	THE	(11) <sup>10</sup>

 Address: Lianding Testing Building, No.18 Center Road of Yayuan Industrial Zone, Nancheng District, Dongguan, Guangdong, China.

 Tel:
 86-769-3893 3228
 Email: utl@gdutl.com
 http: //www.gdutl.com



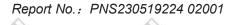


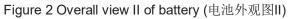






Figure 1 Overall view I of battery (电池外观图I)








Report No.: PNS230519224 02001







THE		THE
	类型:磷酸铁锂电池组 Type: LiFePO4 Battery pack	
Que	型号: 22-01-600035 Model	Un Qure
AND I	标称电压: 48V Norminal Voltage	
QU	标称容量: 100AH Rated Capacity	THE
	额定能量;   4800wh Rated Energy	
UTIP .		the the

#### Figure 4 Battery Label (电池标签)





Page 18 of 19

Report No.: PNS230519224 02001

#### Page 19 of 19

注意事项 Important

. 未经本试验室书面同意, 不得复制或部分地复制本报告。 Nobody is allowed to photocopy or partly photocopy this test report without written permission of UTL. 2. 本报告无批准人、审核人及检测人签名无效。 The test report is invalid without the signatures of Approver, Reviewer and Tester. 3. 本报告涂改无效。 The test report is invalid if altered. 4. 对检验报告若有异议,应于收到报告之日起十五天内向检验单位提出。 Objections to the test report must be submitted to UTL within 15 days. 5. 本报告中以点号代替小数点。 Throughout this report a point is used as the decimal separator. 6. 本报告仅对送检样品负责。 The test report is valid for the tested samples only. 7. 本报告并未授权许可申请单位使用UTL任何UTL的名称、商标、标识等。 The test report does not grant applicant the use of UTL name, trademark or label. 8. 任何情况下检测单位的赔偿责任都不会超过检测单位就本次检测所收取的检测费用。 UTL's liability under no circumstance will exceed the testing fee received from applicant for test conducted hereof this testing report. 9. 检测数据和结果不具备社会证明性作用。 The test data and results do not have social proof function 报告结束 End of Test Report \*\*\*\*\*

